

Flush Mounted Box for VTO2000A



Features

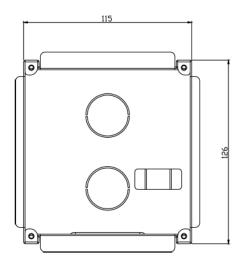
• Material: Metal

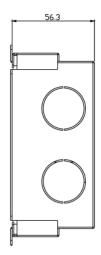
• Size: 125mm*135mm*56mm

• Weight: 0.8 Kg

· Flush mounted box

Dimensions



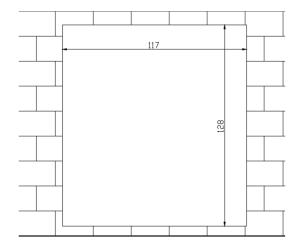


Installation Step

- Step 1. Dig a hole on wall, its dimension is 117*128*80(mm). See Figure 1
- Step 2. Embed metal bracket into wall until its four peaks lean against the wall. See Figure 2.
- Step 3. Align the device on metal bracket according to screw hole. At 2 spots fasten screws



(M3×8 Cross recessed countersunk head tail machine screws --- galvanizing white), and fix device on metal bracket. See Figure 3.



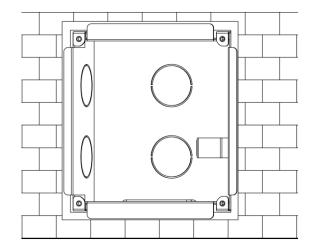


Figure 1

Figure 2

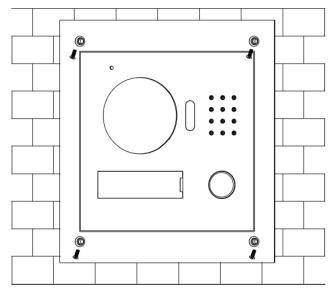


Figure 3

Dahua Technology Co., Ltd.

1199BinAn Road, Binjiang District, Hangzhou, China

Tel: +86-571-87688883 Fax: +86-571-87688815

Email:overseas@dahuatech.com

www.dahuatech.com

^{*}Design and specifications are subject to change without notice.